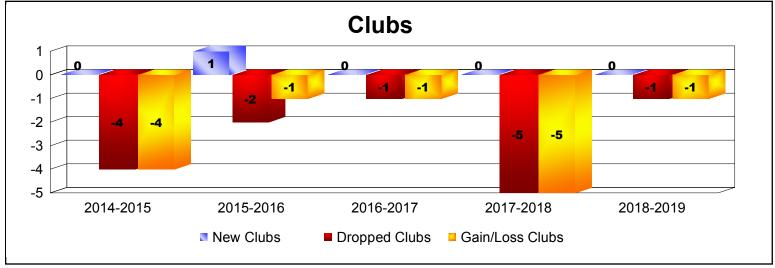
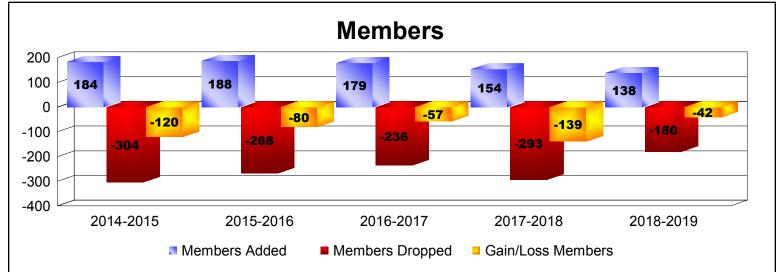
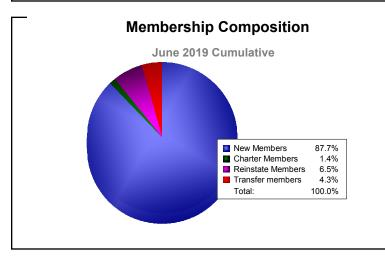
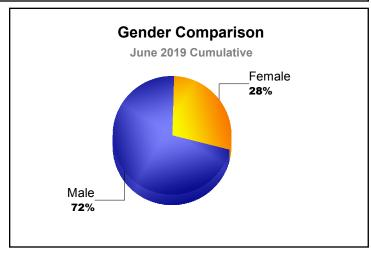
District 17 N As of June 2019 Cumulative

Year	New Clubs	Dropped Clubs	Gain/ Loss Clubs	New Members	Charter Members	Reinstate Members	Transfer Members	Total Member Added	Total Members Dropped	Gain/ Loss Members
2014-2015	0	-4	-4	163	1	4	16	184	-304	-120
2015-2016	1	-2	-1	136	23	17	12	188	-268	-80
2016-2017	0	-1	-1	155	0	14	10	179	-236	-57
2017-2018	0	-5	-5	143	0	5	6	154	-293	-139
2018-2019	0	-1	-1	121	2	9	6	138	-180	-42
Average	0	-3	-2	144	5	10	10	169	-256	-88









MBR0065 Page 1 of 1 10/3/2019 3:10:08PM